

Single Touch Payroll

ABSIA Annual Conference

Presented by Jason Lucchese

CLASSIFICATION – UNCLASSIFIED

Progress update as at 17 October 2019



Australian Taxation Office

Information displayed for





77K+ substantial employers (97%)

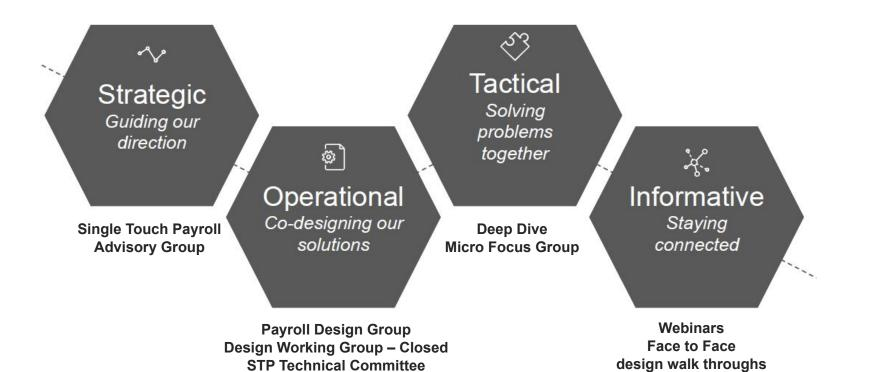
500k+

Employers now reporting





Delivering STP in partnership with the software industry



Source: Software Industry Engagement and consultation, DSP engagement model

Aust

Australian Government Australian Taxation Office

Supporting small employer transition





Easy access to be able to request more time or an exemption if needed



Quarterly reporting through an agent for micro employers until 30 June 2021



Quarterly reporting for eligible micro employers: Seasonal/intermittent Agriculture, fishing, forestry Not-for-profit clubs and associations



Low/no-cost solutions available at \$10 or less per month for micro employers. With a range of solutions available to suit all needs and digital capability.

To consider – how will your STP solution support quarterly reporting?

The data quality journey

Tax Time 2019 – for such a huge change, the majority "got it right"

Over 18.9 million records have been finalised *including*:

- 10.8 million income statements and;
- 8.1 million payment summaries

98.5% individuals STP data is finalised

Our engagement approach:

1. We identify the issue

2. Check if it's common?

3. Our approach

Issue with solution design:

We work directly with the DSP Key approach is the

- o Assurance Framework
- o PVT for Phase 2

Issue with user/employer error (facilitated by the solution):

We work with the DSP to support the development of guidance to try and reduce the error

Where it's an issue with user error

(user/employer mistake):

We work directly with the employer to help them understand and "get it right"



A A

Australian Government

CLASSIFICATION – UNCLASSIFIED

What the data is telling us

82% of pay events lodged have **not** triggered any Health Check rules

We can now see:

- Employers who are not paying their superannuation guarantee contributions or making late payments
- Large withholder payment patterns
- Earlier visibility of under reporting of PAYGW on activity statements
- Earlier visibility of employers dropping "out of the system"

- Most STP reports are lodged on time
- Most SG obligations are paid on time
- Most PAYGW is paid on time







Diagnostic rules



One of our most effective rules to monitor data quality is to reconcile the period based amounts reported by an employer on the parent form to the derived values reported on child forms for employees within the same period.

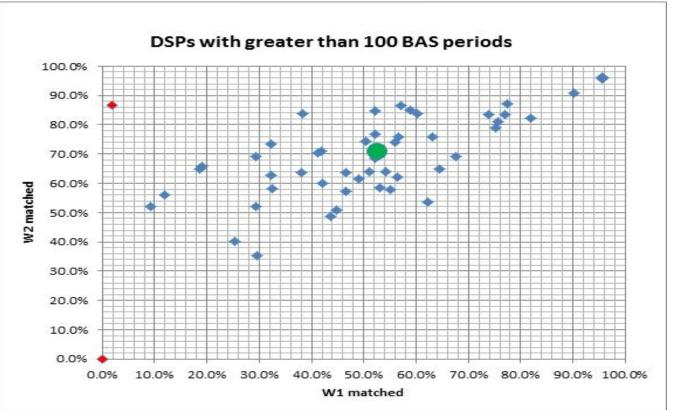
These rules will also be used to provide a confidence level for BAS prefill.



CLASSIFICATION – UNCLASSIFIED

Diagnostic rules – a DSP lens

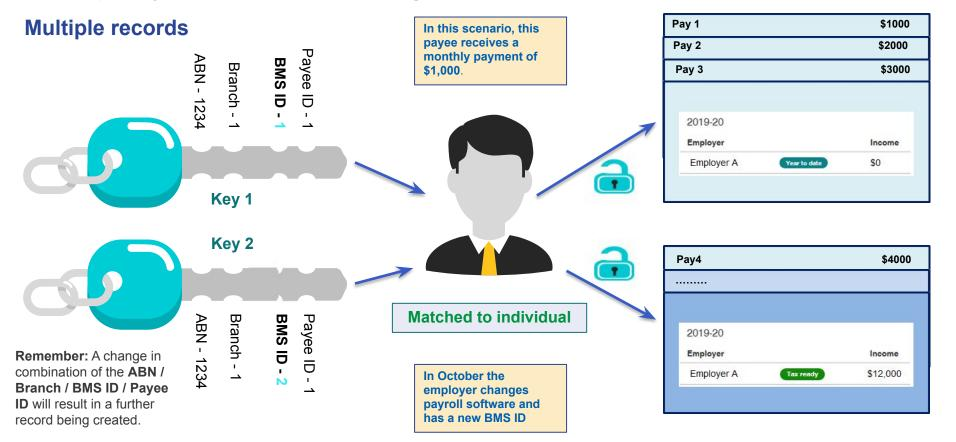
Applying a DSP lens to our diagnostic rules enables us to identify DSPs that may have issues with the solution design.







Data quality – what we are seeing



Phase 2 key changes





Disaggregation of Gross



Adding Separation Reason



Reporting by income type



Adding Child Support Agency deductions



Replace TFND Services



Reporting previous BMS ID's and payroll ID's

CLASSIFICATION - UNCLASSIFIED

Jan Feb Mar Apr May Jun Jul Aug Sep Oct Nov Dec Jan Feb Mar Apr May Jun Jul Aug Sep Oct Nov Jan Feb Mar Apr May Jun Jul Aug Sep Oct Nov Dec Publish draft position paper and data structure table Final BIG published Publish draft Schema, MST Face to & Validation **BIG** review face Rules Draft BIG (Dec) EVTE walk-thru *Not mandated for employers using a low cost solution Q&A

DSP Engagement

Soft Launch

Phase 2 timeline

Detailed Co-Design

Mandated

start date*

Key messages



